



TOT-F2381BMB-B-1-HF

Three Digit Display LED

Part Number	(Chip	Face	Segment Color	
	Material	Source Color	Color		
TOT-F2381BMB-B-1-HF	InGaN	Hi-blue	Black	White	

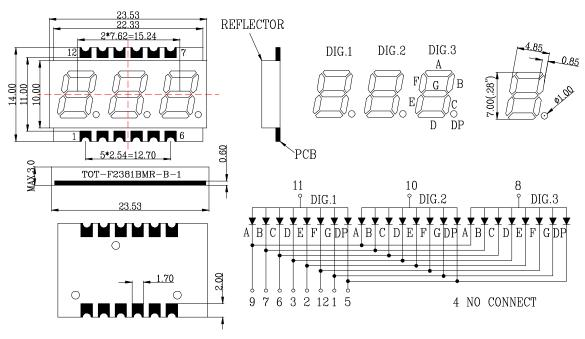
Features

- (0.28") 7.0mm digit height
- · Common anode
- I.C. compatible
- Low power consumption
- RoHS compliant
- Moisture sensitivity level:2a

Applications

- Audio equipment
- · Instrument panels
- Digital read out display

Package Dimensions & Internal Circuit Diagram



Notes:

- 1. All dimensions are in millimeters, tolerance: ±0.25; Angle: ±0.1° unless otherwise noted.
- 2. Specifications are subject to change without notice.

Taiwan Oasis Technology Co., Ltd.

www.oasistek.com.tw

REV.: A-1 Prepared by ZG.YANG (23228) Released Date: 2017/8/9 Doc No :GD1708009 Page 1/4





Absolute Maximum Rating @ Ta=25°C

Parameter	Maximum Rating	Unit	
Peak Forward Current (1/10 Duty Cycle, 0.1ms Pulse Width)	80	mA	
Power Dissipation	105	mW	
Continuous Forward Current	20	mA	
Recommend Operating Current	12	mA	
Reverse Voltage	5	V	
Operating Temperature Range	-25°C to +85°C		
Storage Temperature Range	-30°C to +85°C		
Manual Soldering Temperature	ual Soldering Temperature 320°C for 3 Sec		

Electrical / Optical Characteristic @ Ta=25°C

Parameter	Symbol	Min.	Тур.	Max.	Unit	Test Condition	Grade
Dominant Wavelength	$\lambda_{\sf d}$		468		nm	I _F =20mA	
Spectral Line Half-Width	Δλ		26		nm	I _F =20mA	
Forward Voltage	V_{F}		3.5	4.0	V	I _F =20mA	
Reverse Current	I _R			100	μA	V _R =5V	
Luminous Intensity Matching Rate	lv-m			2.0:1		I _F =20mA	

Taiwan Oasis Technology Co., Ltd.

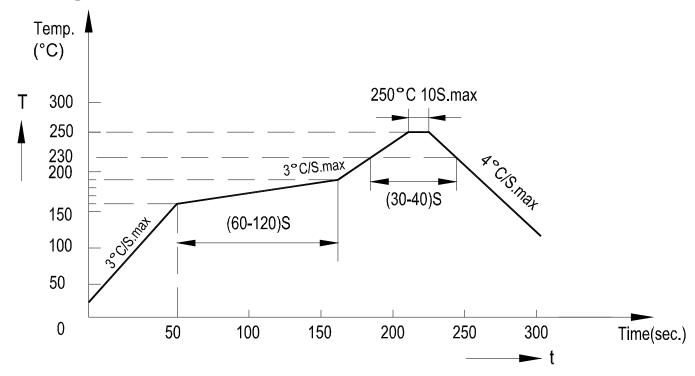
www.oasistek.com.tw

REV.: A-1 Prepared by ZG.YANG (23228) Released Date: 2017/8/9 Doc No :GD1708009 Page 2/4



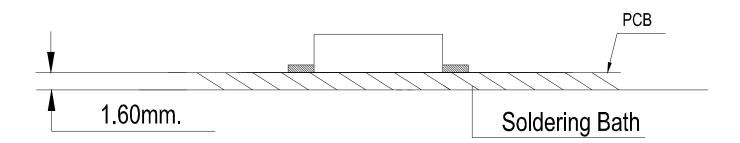


Soldering Profile



Number of reflow process shall be 2 times or less

- 1. Manual soldering temperature: Max 320°C for 3 Sec.
- 2. Can be second manual soldering, but must be cooling before second manual soldering, In order to guarantee the soldered area is to be smoothly covered with soldering, can delay the soldering time, but not to exceed 20s every pad, because if that, the pad will be damaged.
- 3. The minimum distance of display seating plan to soldering bath is 1.6mm.
- 4. Don't cause stress to the epoxy resin while it is exposed to high temperature.



Taiwan Oasis Technology Co., Ltd.

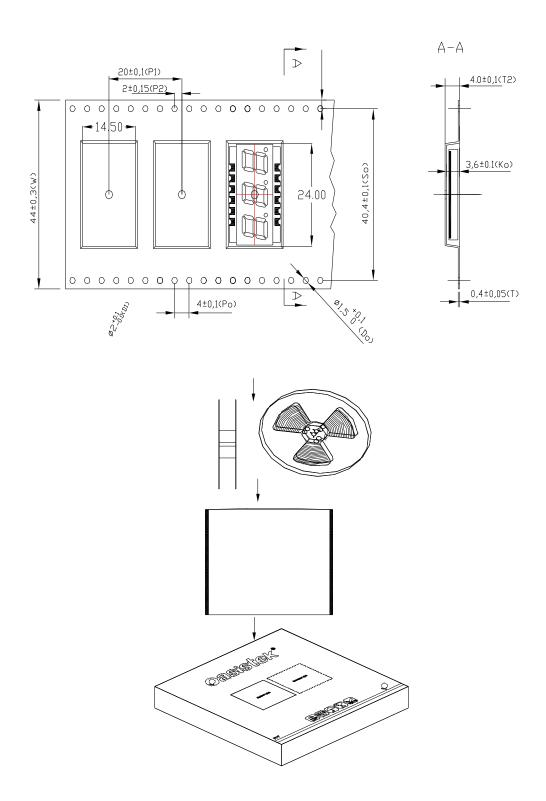
www.oasistek.com.tw

REV.: A-1 Prepared by ZG.YANG (23228) Released Date: 2017/8/9 Doc No :GD1708009 Page 3/4





Package Description



Taiwan Oasis Technology Co., Ltd.

www.oasistek.com.tw

REV.: A-1 Prepared by ZG.YANG (23228) Released Date: 2017/8/9 Doc No :GD1708009 Page 4/4